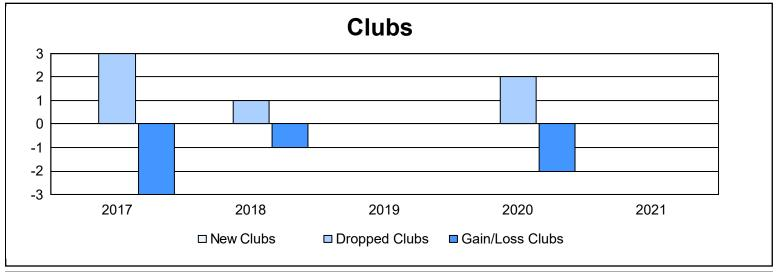
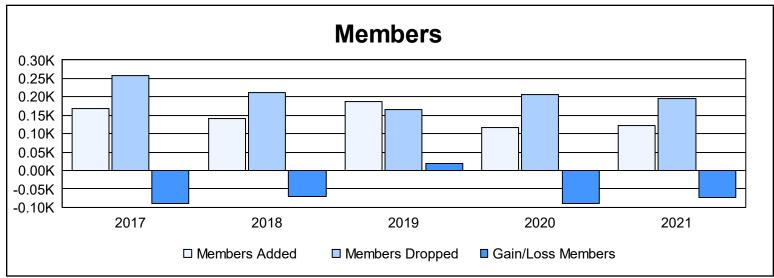
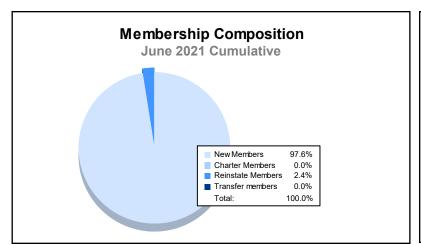
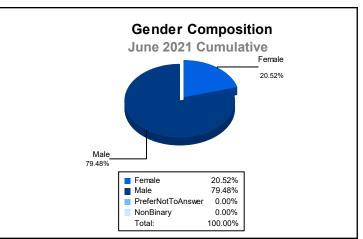
District 335 D As of June 2021 Cumulative

Year	New Clubs	Dropped Clubs	Gain/ Loss Clubs	New Members	Charter Members	Reinstate Members	Transfer Members	Total Member Added	Total Members Dropped	Gain/ Loss Members
2016-2017	0	3	-3	143	0	4	22	169	259	-90
2017-2018	0	1	-1	139	0	0	1	140	211	-71
2018-2019	0	0	0	183	0	1	2	186	166	20
2019-2020	0	2	-2	101	1	6	8	116	205	-89
2020-2021	0	0	0	120	0	3	0	123	196	-73
Average	0	1	-1	137	0	3	7	147	207	-61









MBR0065 Page 2 of 2 5/10/2022 2:54:16AM